
EPA Tier 4 Final 239 kWm / 321 hp @ 1800 rpm

Building on its already strong EPA Tier 4 electric power range, Perkins is pleased to announce the addition of the 1206F ElectropaK.

The whole engine has been built around the demands of our customers and as such offers a great package with a simple integration design.

Perkins have developed a reputation for designing and building reliable and durable engines suitable for the most demanding applications.



Emissions

Designed to meet EPA Tier 4 Final (US).

Specification			
Number of cylinders	6 vertical in-line		
Bore and stroke	105 x 135 mm	4.13 x 5.3 in	
Displacement	7.01 litres	427.7 in ³	
Aspiration	Series turbocharged aftercooled		
Cycle	4 stroke		
Combustion system	Direct injection		
Compression ratio	16.5:1		
Rotation	Anti-clockwise, viewed on flywheel		
Total lubricating capacity	13-16 litres	3.4-4.2 US gal	
Cooling system	Liquid		
Total coolant capacity	15.2 litres	15.2 litres 4 US gal	

EPA Tier 4 Final 239 kWm / 321 hp @ 1800 rpm

Features and benefits

Dependable power

- World-class manufacturing capability and processes coupled with proven core engine designs assure reliability, quiet operation, and many hours of productive life
- Series turbocharging with smart wastegate

Lifetime of low cost

- Fuel consumption optimised to match operating cycles of a wide range of equipment and applications. No additional fluids or additives are required which lowers operating costs
- Hydraulic tappets, multi-vee belts, service-free aftertreatment and 500 hour oil change intervals enable low-cost maintenance
- Extended Service Contracts protect and plan the cost of ownership Discover more: www.perkins.com/esc

Industry leading flexibility

• Exceptional power density enables standardisation across numerous applications. Multiple installation options minimise total package size. Ideal for equipment with narrow engine compartments

Local support, global coverage

- Perkins recognise that the customer relationship is important to machine manufacturers and we can offer a range
 of flexible solutions to help provide appropriate support, either to the OEM's network or directly to the machine
 customer
- Perkins information systems enable our distributors to quickly diagnose engine faults and identify the right parts.
 The Perkins logistics operation is able to dispatch more than 45,000 different parts from stock, reaching the customer within 24 hours
- To find your local distributor: www.perkins.com/distributor



EPA Tier 4 Final 239 kWm / 321 hp @ 1800 rpm

Technical information

Air inlet

Standard air cleaners

Control system

- Full electronic control system
- All connectors and wiring looms waterproof and designed to withstand harsh off-highway environments
- Flexible and configurable software features and well supported SAE J1939 CAN bus enables highly integrated machines

Cooling system

- 50:50 water glycol mix
- Tropical radiator as standard ensures optimal cooling performances all year round in any state

Standard emissions control equipment

• NRS – NOx Reduction System

Flywheels and flywheel housing


• SAE 2 flywheel housing

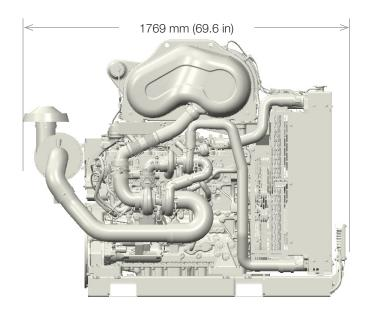
Oil and fuel system

- Flat bottomed, isolated, aluminum sump
- Electronic high pressure common rail
- Innovative filter design ensures maximum protection of the engine



EPA Tier 4 Final 239 kWm / 321 hp @ 1800 rpm

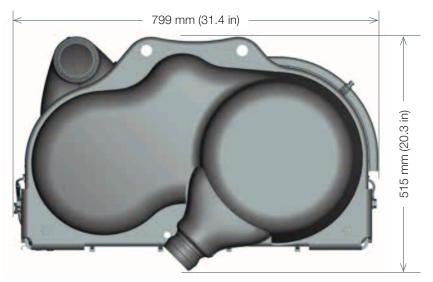




Engine package weights and dimensions (including electrics and backend)			
Length	1769 mm	69.6 in	
Width	916 mm	36.0 in	
Height	1461 mm	57.5 in	
Weight (dry)	1087 kg	2396 lb	

EPA Tier 4 Final 239 kWm / 321 hp @ 1800 rpm

Front view



Top view



	Aftertreatment weights and dimensions		
Length	799 mm	31.4 in	
Width	770 mm	30.3 in	
Height	515 mm	20.3 in	

Aftertreatment

- CEM Clean Emissions Module
- Basic aftertreatment package includes DOC / DPF / SCR
- DOC Diesel Oxidation Catalyst
- DPF Diesel Particulate Filter
- SCR Selective Catalytic Reduction
- 3 inch flex pipe connection kit with rotatable elbow for 60° and 90° RS inlet flexibility

Technology

The DPF technology chosen is a wall flow filter configuration. This enables the engine to be optimised for superior performance and low fuel consumption.

Power

Using our advanced research and development techniques, we have perfectly matched the aftertreatment to the engine. The engine performance has then been optimised to give the maximum power and in normal operation, the regeneration is invisible to the operator.

Regeneration

Passive Regenerations System maximises fuel efficiency during regeneration.

Mounting

Remote and engine-mounted installation options provide OEM flexibility for many applications.

Service

Aftertreatment designed to be service-free.

www.perkins.com

Photographs are for illustrative purposes only and may not reflect final specification.

All information in this document is substantially correct at time of printing and may be altered subsequently. Final weight and dimensions will depend on completed specification.



THE HEART OF EVERY GREAT MACHINE

EPA Tier 4 Final 239 kWm / 321 hp @ 1800 rpm

	_ ,	Generator output		Engine power			
Speed rpm	Type of operation			Gross		Net	
ιριιι	operation	kVA	kWe	kWm	hp	kWm	hp
1800	Prime power	225	180	218	292	202	270
	Standby power	250	200	239	321	223	299

Percent of prime power	Fuel consumption at 1800 rpm g/kWh	Fuel consumption at 1800 rpm l/hr
Standby power	218	63
Prime power	210	55
75%	207	41